A Bad Dream: Subverting Trusted Platform Module While You Are Sleeping

SEUNGHUN HAN, WOOK SHIN, JUN-HYEOK PARK, HYOUNGCHUN KIM NATIONAL SECURITY RESEARCH INSTITUTE



Presented by: Oskars Dauksts November 6, 2018

Overview



Overview

- ▶ Background
- Assumptions and Threat Model
- Vulnerabilities and Exploits
- Evaluation
- Countermeasures
- ▶ Conclusion



Background



Background - Trusted Computing Group

- Specifies and standardizes the TPM technology
 - ▶ TPM (Core technology) Trusted Platform Module
 - Security related functions
 - ► APIs
 - ▶ Protocols
- TCG technology has been applied to UEFI
 - ▶ UEFI Unified Extensible Firmware Interface
 - ▶ Similar to BIOS
 - ▶ Low-level software that starts on PC boot



Background - TPM

- Designed for hardware security
- Tamper resistant
- Contains
 - Processor, RAM, ROM, non-volatile RAM
 - ► PCRs platform configuration registers
- ► Encryption/Decryption
- ► TMP
 - **▶** 1.2 2003
 - **▶** 2.0 2013



Background – TMP cont.

- Determines system trustworthiness
- Limits access to secret data
- Major component of integrity chain
- Operations
 - Seal encrypts data to PCRs
 - Unseal decrypts data based on current PCR values



Background – Integrity Chain

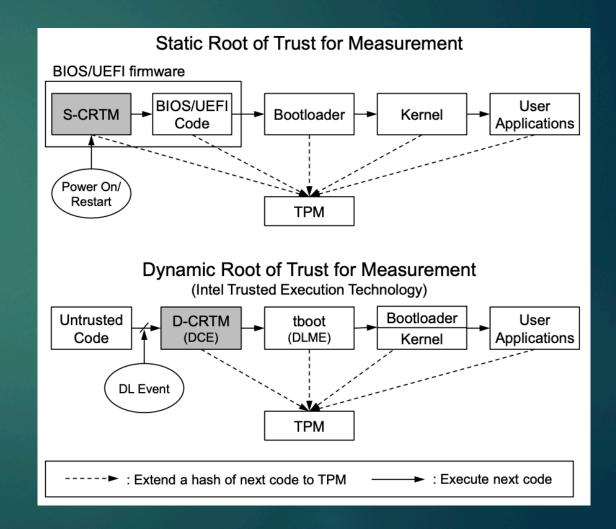
- Collection of components
 - Bootloader, kernel and other
- Starts statically or dynamically at RTM
 - ► RTM Root of Trust
- Each components gets measured by TMP and hashed one at a time to a PCR
 - Each PCR's hash gets updated with old + current measurement
 - newPCR = HASH(oldPCR | | newMeasurement)
 - ▶ PCRs contain measurement results of a system



Background – SRTM & DRTM

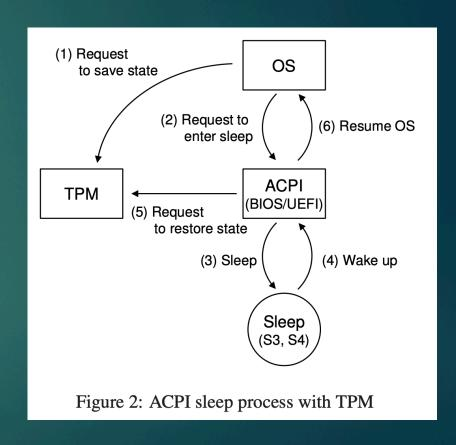
- ► SRTM
 - ► Initialized by S-CRTM
 - ▶ POWER-ON, RESTART

- DRTM
 - Started by D-CRTM
 - Runtime (no reset required)
 - Utilizes thoot (trusted boot)



Background - ACPI

- Advanced Configuration and Power Interface
 - Manages and coordinates power management between devices such as CPUs, networks, storage, graphics, etc.
- Sleeping States
 - ▶ \$1 Power on suspend
 - ▶ CPU stops executing instructions, but devices remain on
 - ▶ S2 S1, but CPU powered off
 - ▶ \$3 Sleep, all devices are off, except RAM
 - ► S4 Hibernation (suspend to disk), platform context in main memory saved to disk. All devices are powered off.



Assumptions and Threat Model



Assumptions and Threat Model

- System utilizes SRTM and DRTM to measure components
 - Measurements stored in PCRs are verified by remote verifier
 - Any bootloader and kernel modification are detected.
- Root privilege
 - ► Hide the breach and retain root privilege
 - ▶ No access to system circuitry
 - Cannot flash the firmware with arbitrary code
- Attacks ignored
 - DOS, Hardware Attack and Vulnerabilities of SMM



Vulnerabilities and Exploits



Vulnerabilities and Exploits - Overview

- SRTM (CVE-2018-6622) grey area vulnerability
 - ▶ 1) Change bootloader and Kernel and reboot the system
 - 2) Bootloader Save normal hashes to reserved area
 - 3) Kernel Extract normal hashes and calculate hashes from normal bootloader and the kernel
 - 4) Sleep by skipping TPM_SaveState(), \$1 and \$2
 - ▶ 5) On restore replay reset TPM and replay normal hashes



1. Process

Vulnerabilities and Exploits Overview SRTM

```
Dump Address 0xFFFFB8FFC1E40000(Physical Address 0x80000)
TCG Event version = 1
PCR 0.
        Event Type 0x8,
                                          Digest C42FEDAD268200CB1D15F97841C344E79DAE3320
                                Size 16.
PCR 7.
         Event Type 0x80000001, Size 52,
                                          Digest 2F20112A3F55398B208E0C42681389B4CB5B1823
PCR 7,
        Event Type 0x80000001, Size 36,
                                          Digest 9B1387306EBB7FF8E795E7BE77563666BBF4516E
PCR 7,
        Event Type 0x80000001, Size 38,
                                          Digest 9AFA86C507419B8570C62167CB9486D9FC809758
PCR 7.
        Event Type 0x80000001, Size 36,
                                          Digest 5BF8FAA078D40FFBD03317C93398B01229A0E1E0
PCR 7.
         Event Type 0x80000001, Size 38,
                                          Digest 734424C9FE8FC71716C42096F4B74C88733B175E
PCR 0-7, Event Type 0x4,
                                          Digest 9069CA78E7450A285173431B3E52C5C25299E473
PCR 5.
        Event Type 0x80000006, Size 484,
                                          Digest 5C64EDAEA674F708F24B152A79AF26D45990BF65
        Event Type 0x80000003. Size 186.
                                          Digest 41C06CD2A38EB0B6208A93D0227E5C49668AA550
PCR 8,
         Event Type 0xD,
                                          Digest 3EDC5474CC2D9BDCCAB031E75C6C7C3DF06DF729
... omitted ...
```

2. Event Logs

```
***************
/* Skip tpm_savestate and tpm2_shutdown
/* in drivers/char/tpm/tpm-interface.c
int tpm_pm_suspend(struct device *dev)
    omitted ...
  printk(KERN_INFO"tpm: tpm_savestate() "
    "and tpm2_shutdown() are skipped\n");
 return 0;
 if (chip->flags &
   TPM_CHIP_FLAG_ALWAYS_POWERED)
   return 0;
 if (chip->flags & TPM_CHIP_FLAG_TPM2) {
   tpm2_shutdown(chip, TPM2_SU_STATE);
   return 0:
... omitted ...
```

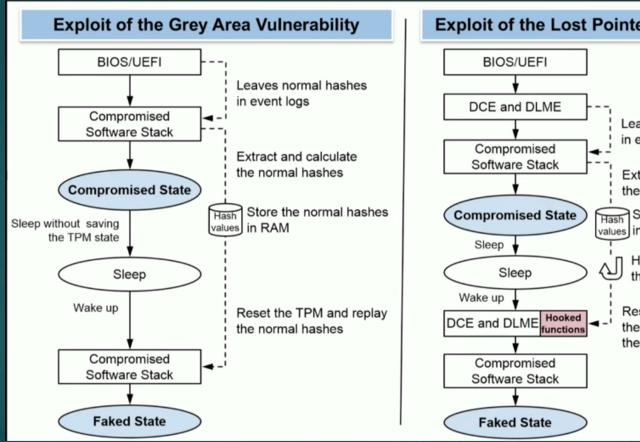
3. Custom Kernel patch for TPM reset

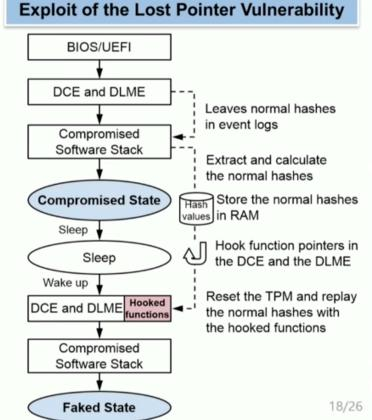
Vulnerabilities and Exploits - Overview

- ▶ DRTM (CVE-2017-16837)
 - ▶ 1) Change the kernel and reboot the system
 - 2) Extract normal hashes from txt logs at tboot (post launch) and function pointers
 - 3) Calculate hashes of the normal kernel
 - ▶ 4) Change function pointers to extend normal hashes
 - 5) During sleep hook into thoot function pointers that are not being measured
 - ▶ 7) On wake reset all states and replay normal hashes



Vulnerabilities and Exploits - Compare







Evaluation



Evaluation

- ► Host: Ubuntu 16.04.03
- ► Kernel: 4.13.0-21-generic
 - Used for removal of tpm_saveState() and tpm_shutdown()
- ► SRTM attack
 - ▶ Source code of CoreOS GRUB 2.0
- DRTM attack
 - Source code from thoot project
 - Requires support of Intel and thoot



Evaluation – cont.

PC	Vendor	CPU	PC and mainboard	BIOS Ver. and	TPM	TPM vendor and	SRTM
No.	Vendor	(Intel)	model	release date	Ver.	firmware Ver.	attack
1	Intel	Core	NUC5i5MYHE	MYBDEWi5v.86A,	2.0	Infineon,	Y
		i5-5300U		2017.11.30		5.40	
2	Intel	Core	Compute Stick	CCSKLm5v.86A.0054,	2.0	NTC,	Y
		m5-6Y57	STK2mv64CC	2017.12.26		1.3.0.1	
3	Dell	Core	Optiplex 7040	1.8.1,	2.0	NTC,	Y
		i5-6500T	Optipiex 7040	2018.01.09		1.3.2.8	
4	GIGABYTE	Core	Q170M-MK	F23c ² ,	2.0	Infineon,	Y
		i7-6700		2018.01.11		5.51	
5	GIGABYTE	Core	H170-D3HP	F20e,	2.0	Infineon,	Y
		i7-6700		2018.01.10		5.61	
6	ASUS	Core	Q170M-C	3601,	2.0	Infineon,	Y
		i7-6700		2017.12.12		5.51	
7	Lenovo	Core	X1 Carbon 4th	N1FET59W (1.33),	1.2	Infineon,	N ³
		i7-6600U	Generation	2017.12.19		6.40	
8	Lenovo	Core	ThinkCentre m93p	FBKTCPA,	1.2	STMicroelectronics,	N ³
		i5-4570T		2017.12.29		13.12	
9	Dell	Core	Optiplex 7040	1.8.1,	1.2	NTC,	N ⁴
		i5-6500T		2018.01.09		5.81.2.1	
10	HP	Xeon	z840	M60 v02.38,	1.2	Infineon,	N ³
		E5-2690 v4		2017.11.08		4.43	
11	GIGABYTE	Core	H170-D3HP	F20e,	1.2	Infineon,	N ³
		i7-6700		2018.01.10		3.19	

Table 4: List of PC and mainboard models and results of the SRTM attack



Countermeasures



Countermeasures

- ► SRTM
 - ▶ Disable \$3 sleeping state
 - ▶ Some BIOS/UEFI have the option to disable \$3 state
 - ▶ Enter failure mode if no state to restore
- DRTM
 - Apply patch to the bug
 - ▶ Hide the virtual function tables or make them read only
 - Update thoot to latest version



Conclusion



Conclusion

- ▶ TPM technology is used across many machines
 - Intended to provide root of trust
- Two vulnerabilities presented
 - ► Flawed specification in SRTM TPM 2.0
 - ▶ Implementation defect DRTM TPM 1.2
 - ▶ Flaw in implementation of tboot

